

# PHV 1000-3-RO

#### High impedance passive probe

#### Features:

- CeramCore<sup>TM</sup>
   Hybrid Probe
- Modular Construction
- Coaxial Design
- Interchangeable Spring Contact Tip
- Certificate of Calibration available on request
- Read-out BNC Connector
- 3m Cable Length



The PHV 1000-3-RO is a 250 MHz, standard sized, 100:1 passive probe designed for instruments having 1 M $\Omega$  input resistance. This probe is recommended for probing applications in service and development environments and is adjustable for low and high frequencies. It is also recommended for transient measurements up to 6 kV such as EMC testing applications. The probe is rated with 1000 V CAT II maximum input voltage and complies with latest safety standards. The DC fine adjustment enables trimming for preferred voltage ranges. Like every PMK passive probe the PHV 1000-3-C-RO features  $CeramCore^{TM}$  technology. The probe's entire core is made of a high quality ceramic hybrid. Pure coaxial design and laser trimmed resistors ensure highest signal fidelity along the signal path offering high bandwidth and fast risetimes for accurate impulse measurements. All passive probes are equipped with PMKs signature spring loaded, needle sharp tips to support precise and safe measurements minimizing the risk of slipping. Various types of tips are available. Besides the spring contact tip there is also a solid tip available at the users choice. Probe tips are interchangeable and can be replaced easily. Basic probe accessories and replacement tips are provided within the scope of delivery or can be purchased separately. The case option includes additional accessories listed in this datasheet. The probes mechanical construction is modular and therefore spare probe leads are available. See this datasheet and corresponding documents for further details.



This datasheet supersedes all previously published material. Specifications that are not marked as guaranteed are published as general information to the user. The instrument should have warmed up for at least 20 minutes and the environmental conditions must not exceed the specified limits of the probe. Note that specifications are subject to change without notice.

# **Electrical Specifications**

Attenuation Ratio (1) 100:1 ± 2 % at DC

Voltage Coefficient 0.00025 % / V

System Bandwidth 250 MHz (-3 dB)

System Risetime 1.4 ns (10 % – 90 %)

Maximum Rated Input Voltage (2)

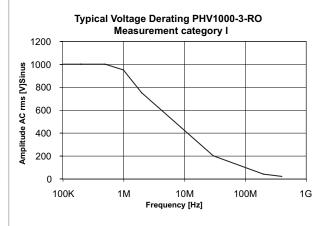
Measurement Category I: 1000 V rms

4000 V transient overvoltage

Measurement Category II: 1000 V rms CAT II

Pollution Degree

# **Voltage Derating**





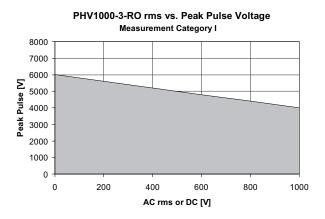
Note that the max. input voltage rating of the probe decreases as the frequency of the applied signal increases.

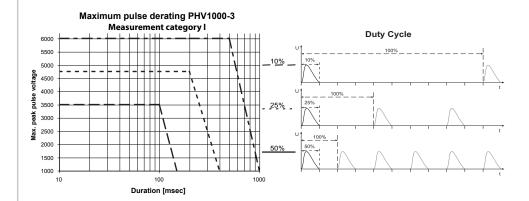
- (1) Connected to oscilloscope with an input impedance of 1 M $\Omega$  ± 1 %.
- (2) As defined in IEC 61010-031.



# **Maximum Pulse Ratings**

For pulse measurements make sure to comply with the ratings as shown on this page.



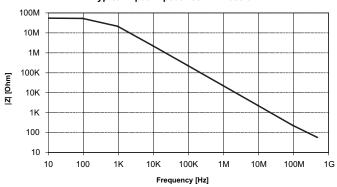




## **Electrical Characteristics**

# **Input Impedance**

### Typical input impedance PHV1000-3

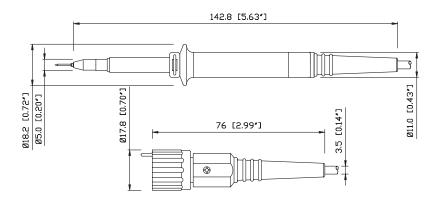




Note that the input impedance of the probe decreases as the frequency of the applied signal increases.

# **Mechanical characteristics**

Weight (probe only) 82 g
Cable Length 3 m
Probe tip diameter 5 mm





# **Environmental Specifications**

Altitude operating up to 2000 m non-operating up to 15000 m

Temperature Range operating 0  $^{\circ}$ C to +50  $^{\circ}$ C non-operating -40  $^{\circ}$ C to +71  $^{\circ}$ C

Maximum Relative Humidity operating 80 % relative humidity for temperatures

up to +31 °C, decreasing linearly to

40 % at +50 °C

# **Declaration of Conformity**

The manufacturer declares the conformity of his products with the actual required safety standards in accordance with the Low Voltage Directive (LVD) 2006/95/EC:

#### CEI/IEC 61010-031:2008

Safety requirements for electrical equipment for measurement, control and laboratory use.

#### Part 031:

Safety requirements for hand-held probe assemblies for electrical measurement and test.

### **WEEE/ RoHS Directives**

PMK electronic products are classified within the WEEE/ RoHS\* category list as monitoring and control equipment (category 9). Category 9 products are exempt from the restrictions under the scope of the RoHS directive.

Your help and efforts are required to protect and keep clean our environment. Therefore return any electronic product at the end of its life either to Service Department of PMK Mess- und Kommunikationstechnik GmbH or take care of separate WEEE collection and professional WEEE treatment yourself. Do not dispose as unsorted municipal waste.

#### \* EC Directives:

WEEE Directive 2002/96/EC – Waste Electrical and Electronic Equipment

RoHS Directive 2002/95/EC – Restriction of the use of certain Hazardous Substances

in Electrical and Electronic Equipment



## Scope of Delivery PHV 1000-3-RO Order No. 860-623-A02

- Probe
- Ground Lead 22 cm
- Instruction Manual
- Insulating Cap 5.0-L
- Protection Cap 5.0-L
- Solid Tip 0.8 mm
- Spring Tip 0.8 mm
- Sprung Hook 5.0-L

- Adjustment Tool T
- BNC Adapter 5.0 L
- Coding Rings (set) 3x4 colors
- Flexible Adapter 5.0-L
- Ground Lead 22 cm to 4 mm banana plug
- Hard Case
- Safety Alligator Clip (red)

Additional accessories included in the -C version (Order No. 86C-623-A02)

# **Safety Information**

To avoid personal injury and to prevent fire or damage to this product or products connected to it, review and comply with the safety informations stated in the manual before using this product. Be aware that if you use this probe assembly in a manner not specified the protection this product provides may be impaired.

Only qualified personnel should use this probe assembly.

#### Manufacturer

PMK Mess- und Kommunikationstechnik GmbH

Königsteiner Str. 98

65812 Bad Soden, Germany Internet: www.pmk.de

Tel: +49 (0) 6196 5927 - 930 E-Mail: sales@pmk.de

Fax: +49 (0) 6196 5927 - 939